
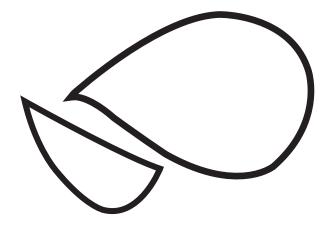
Metalworking 101 beginner **BEGINNER METALWORKING 101**

Patterns for Cutting the Leaves

Patti recommends cutting out these shapes and tracing them onto foam sheets., so you can use these templates over and over.





Composition and Design Principles by Patti Bullard, PhD

Establish a center of interest.

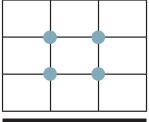
The center of interest is strengthened by several factors:

- Placement
- Contrast
- Shape
- Line
- Color

Placement

No matter the shape of your piece, let the thirds be your guide. Placing the focal point of a composition along one of the intersections of the thirds, or along one of the lines, creates a stronger, more compelling, composition.

No Kissing Allowed! Avoid letting the edges of your objects "kiss"! Avoid objects being place edge-to-edge. Instead, overlap and run off the edge. It's usually best not to stop right at the edge with your design.





Corners

In most cases, avoid placing objects right in the corner, and especially touching the edge. Also, avoid running lines straight out of the corners of the composition.



Last but not Least

Work to maintain unity in shape, color, and texture, while also achieving enough variety to hold the viewer's interest, and provide entertainment for the eyel